

SU3 WALL MOUNTED UMBRELLA



Features at a glance

- · Manufactured from top quality anodised aluminium, stainless steel and other non-corrosive materials
- Telescopic arm 1400mm out to 1800mm.

Tilts 18°

- Umbrella can swing horizontally
- Umbrella can tilt 18°



400mm Telescopic Arm Adjustment

Canopy

- Premium Olefin 'COSLAN' 100%
- Maintenance: All fabrics can be washed and are replaceable
- Shade Rating: UPF 40+

- Colourfastness: 6-7/8
- Weight: 190 g/m2

Stock Colours



White Sand



Charcoal

BEST-IN-CLASS WARRANTY





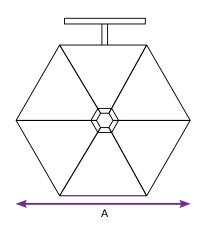


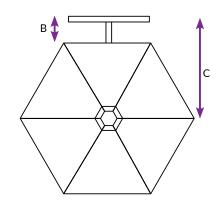
Mounting



One Wall Bracket included as standard (extra brackets optional)

Umbrella Dimensions





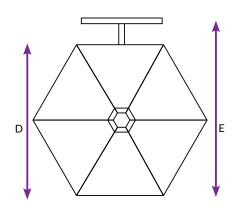


Diagram Legend

A Canopy Width

В

Overall Depth from Wall

C Canopy Length

D Flat-edge to flat-edge

E Wall to canopy edge

2.7m

2700mm

230mm - 650mm

1520mm - 1920mm

2340mm

2570mm - 3000mm

Note: All measurements are approximate and subject to change without notice.

